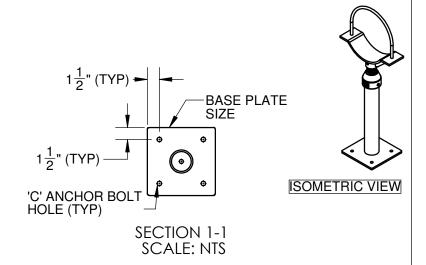
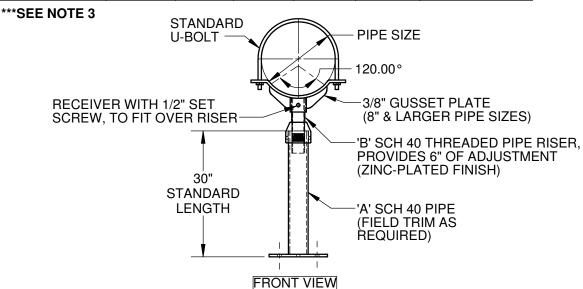
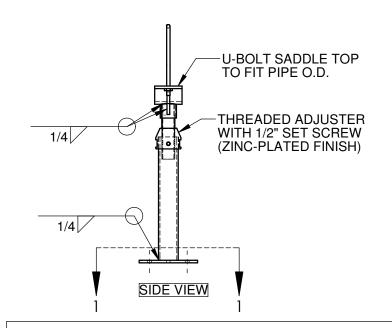
PART NO.	PIPE SIZE	'A'	'B'	'C'	U-BOLT DIA.	BASE PLATE SIZE
PS-250-025U-30-***	2 1/2"	2 1/2"	1 1/2"	Ø9/16"	Ø3/8"	3/8" x 8 1/2" SQ.
PS-250-03U-30-***	3"	2 1/2"	1 1/2"	Ø9/16"	Ø 1/2"	3/8" x 8 1/2" SQ.
PS-250-035U-30-***	3 1/2"	2 1/2"	1 1/2"	Ø9/16"	Ø 1/2"	3/8" x 8 1/2" SQ.
PS-300-04U-30-***	4"	3"	2 1/2"	Ø13/16"	Ø 1/2"	3/8" x 12" SQ.
PS-300-05U-30-***	5"	3"	2 1/2"	Ø 13/16"	Ø 1/2"	3/8" x 12" SQ.
PS-300-06U-30-***	6"	3"	2 1/2"	Ø13/16"	Ø5/8"	3/8" x 12" SQ.
PS-300-08U-30-***	8"	3"	2 1/2"	Ø13/16"	Ø5/8"	3/8" x 12" SQ.
PS-300-10U-30-***	10"	3"	2 1/2"	Ø13/16"	Ø3/4"	3/8" x 12" SQ.
PS-300-12U-30-***	12"	3"	2 1/2"	Ø 13/16"	Ø7/8"	3/8" x 12" SQ.
PS-400-14U-30-***	14"	4"	3"	Ø 15/16"	Ø7/8"	1/2" x 13 1/2" SQ.
PS-400-16U-30-***	16"	4"	3"	Ø 15/16"	Ø7/8"	1/2" x 13 1/2" SQ.
PS-600-18U-30-***	18"	6"	4"	Ø1 1/8"	Ø1"	1/2" x 18" SQ.
PS-600-20U-30-***	20"	6"	4"	Ø1 1/8"	Ø1"	1/2" x 18" SQ.
PS-600-22U-30-***	22"	6"	4"	Ø1 1/8"	Ø1"	1/2" x 18" SQ.
PS-600-24U-30-***	24"	6"	4"	Ø1 1/8"	Ø1"	1/2" x 18" SQ.
PS-600-26U-30-***	26"	6"	4"	Ø1 1/8"	Ø1"	1/2" x 18" SQ.
PS-600-30U-30-***	30"	6"	4"	Ø1 1/8"	Ø1"	1/2" x 18" SQ.
PS-600-32U-30-***	32"	6"	4"	Ø1 1/8"	Ø1"	1/2" x 18" SQ.
PS-600-36U-30-***	36"	6"	4"	Ø1 1/8"	Ø1"	1/2" x 18" SQ.







ADJUSTER AND RISER ARE ZINC-PLATED.
2. TYPE 316 STAINLESS STEEL SUPPORTS AVAILABLE.

***EQUALS "HDG" TO SPECIFY GALVANIZED FINISH

OR "316" TO SPECIFY TYPE 316 STIANLESS STEEL MATERIAL.

ANCHOR BOLTS SHALL BE SUPPLIED BY OTHERS.

PROPRIETARY AND CONFIDENTIAL THE INFORMATION CONTAINED IN THIS DRAWING IS THE SOLE PROPERTY OF PIPELINE PRODUCTS. ANY REPRODUCTION IN PART OR AS A WHOLE WITHOUT THE WRITTEN PERMISSION OF PIPELINE PRODUCTS IS PROHIBITED.

NOTES:



				L
UNLESS OTHERWISE SPECIFIED:	REV:	DATE:	COMMENTS:	
THRU HOLES: ±1/16" TOLERANCES: ±.125				ĺ
FRACTIONAL: ±1/8" ANGULAR: MACH±2° BEND ±2°				ĺ
DO NOT SCALE DRAWING				i

	APPROVED BY:	DATE:			
	CONTRACTOR	TO VERIFY DIMEN	SIONS PRIOR	TO FABR	RICATION
:	TITLE: U-BOLT TOP AD	PART NO: SEE CH	HART DATE	DATE:	
	QUOTE:	PO#:	REFERENCE:		
	PROJECT:	DRAWN: MENERA	WEIGHT: N/A		
	FOR:		QTY:	SCALE: NTS	SHEET 1 OF 1

1. TOPS AND BASES ARE HOT-DIPPED GALVANIZED IN ACCORDANCE WITH ASTM A123 AFTER FABRICATION,